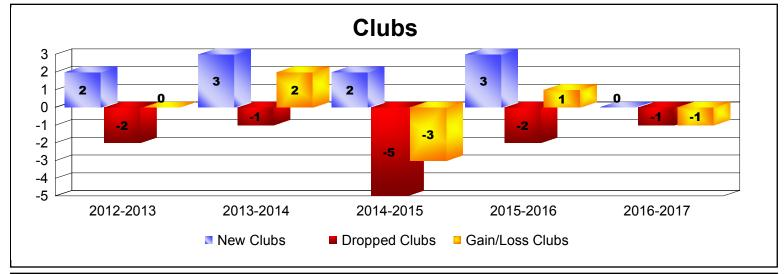
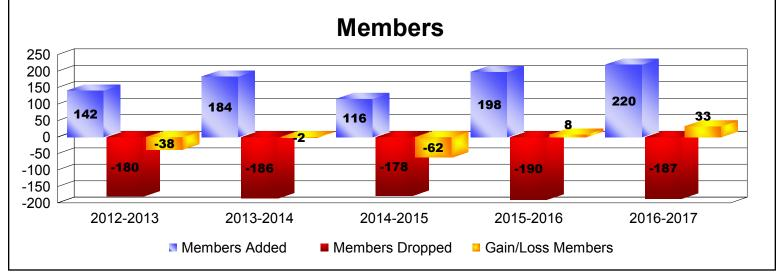
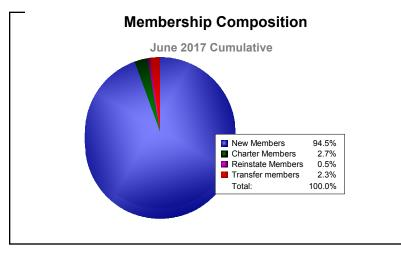
District 116 B

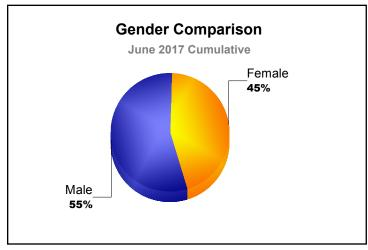
As of June 2017 Cumulative

Year	New Clubs	Dropped Clubs	Gain/ Loss Clubs	New Members	Charter Members	Reinstate Members	Transfer Members	Total Member Added	Total Members Dropped	Gain/ Loss Members
2012-2013	2	-2	0	72	57	7	6	142	-180	-38
2013-2014	3	-1	2	110	68	0	6	184	-186	-2
2014-2015	2	-5	-3	61	47	4	4	116	-178	-62
2015-2016	3	-2	1	117	68	6	7	198	-190	8
2016-2017	0	-1	-1	208	6	1	5	220	-187	33
Average	2	-2	0	114	49	4	6	172	-184	-12









MBR0065 Page 1 of 1 7/21/2017 12:49:49PM